

MEMO Published October 15, 2019 · 5 minute read

Swing Seat Dems Made The Majority, Can They Keep It?





In the 2018 midterm elections, 43 Democrats picked up House districts previously held by Republicans to deliver a 235 seat House majority.

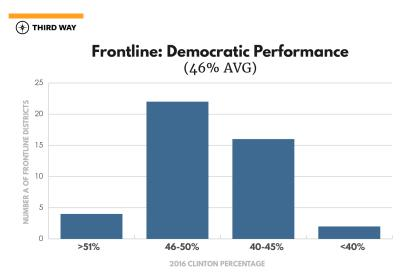
Now as we head into the 2020 cycle, the DCCC has 44 House Democrats in their Frontline Program designed to protect vulnerable incumbents, meaning that 191 districts could be considered easy holds at this point in the cycle.

There are some big differences between the districts these Frontline members represent and the districts of those holding safe seats in the rest of the caucus. We decided to take a deep dive to better understand the playing field of these Frontline districts, which will decide control of the House, and see where and how they differ from the safe blue places Democrats will continue to represent no matter which party has the House majority.

Politics

In the 2016 elections, the 44 Frontline now-Democratic districts gave Hillary Clinton an average of 46% of their vote.

By contrast, the 191 safe Democratic districts gave Clinton an average of 65%. The Frontline members are concentrated in competitive areas where swing voters decide elections. Most of the other House Democrats can easily win with only voters who routinely, if not exclusively, vote Democratic up-and-down the ballot.



Source: 2017 American Community Survey.

* THIRD WAY

NUMBER A OF NON-FRONTLINE DISTRICTS

>90%

(65% AVG) 35 30 25 20 15

>75% >70% >65% >60% >55% >50% >45% <45%

2016 CLINTON PERCENTAGE

Non-Frontline: Democratic Performance

Source: 2017 American Community Survey.

>85% >80%

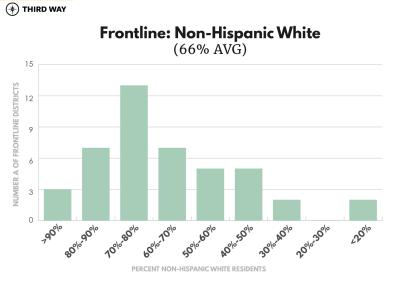
This reality is made even starker when you look at the fact that 37 of the 44 (84%) Frontline members won their elections by single digits in 2018 compared to only 3 of the 191 (2%) other House Democrats. To win in the Frontline districts, members need to appeal to a broad coalition of voters—including those who sometimes vote Republican.

Geography

While the Democratic caucus represents a mixture of urban, suburban, and rural areas, it leans toward cities with robust population density. The safe blue districts have an average population density of 4,973 people per square mile. The Frontline members represent districts that have an average population density of 1,193 people per square mile, with many of them representing more suburban areas. Only one Frontline member (Max Rose of Staten Island, NY) represents a district more urban than the average non-Frontline House Democrat. The median safe House district in terms of geographic size is NJ01 represented by Donald Norcross and has 2,111 people per square mile; the median Frontline districts are IL14 and CA25 represented by Lauren Underwood and Katie Hill and have 456 and 426 people per square mile respectively.

Race / Ethnicity

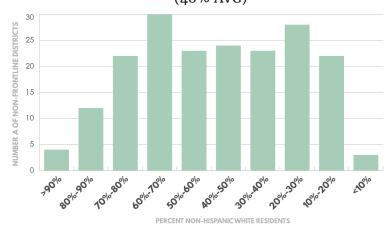
The Frontline members represent districts that have a similar racial breakdown to the national average—about 66% non–Hispanic white. Ten of the 44 Frontline members represent districts that are majority people of color. The safe blue seats look very different; on average, they are about 48% non–Hispanic white, meaning, people of color are a majority of their constituents.



Source: 2017 American Community Survey



Non-Frontline: Non-Hispanic White (48% AVG)



Source: 2017 American Community Survey.

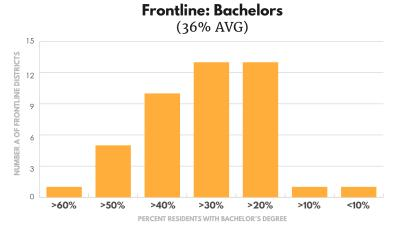
Frontline members are heavily reliant on both people of color and white voters to win. In many of these districts, the majority of Democratic voters will still be people of color, but they need to appeal to a significant number of white voters as well to deliver a Democratic victory.

Educational Attainment

Frontline districts tend to have an ever-so-slightly higher educational attainment than the rest of the House Democratic districts, but this is less stark than some of the other differences above.

In Frontline districts, about 36% of constituents have obtained at least a bachelor's degree. This compares to 34% in the rest of the Democratic districts around the country.

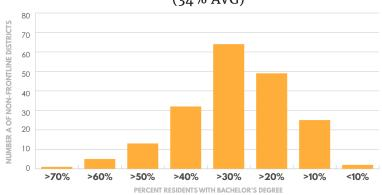




Source: 2017 American Community Survey.



Non-Frontline: Bachelors (34% AVG)



Source: 2017 American Community Survey.

There are 19 safe districts (10%) that have a majority of residents who have a bachelor's degree, but there are also 48 safe districts (25%) where less than a quarter of residents hold a bachelor's degree which shows safe districts get pulled in extreme ends. There are six Frontline districts (14%) that have a majority of residents who have a bachelor's degree, and seven (16%) where less than a quarter of residents hold a bachelor's degree, providing more symmetry.

Economics

Frontline members represent areas with higher incomes but lower home values than the universe of safe blue seats. The Frontline districts have a median income of \$68K and a median house value of \$268K.



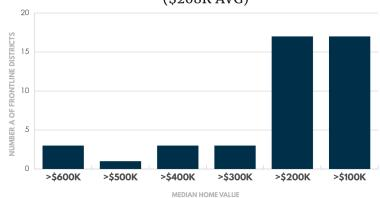
Frontline: Median Household Income (\$68K AVG)

Source: 2017 American Community Survey.



Frontline: Median Home Value (\$268K AVG)

MEDIAN HOUSEHOLD INCOME

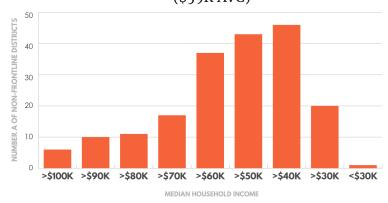


Source: 2017 American Community Survey.

This compares to the rest of the caucus that has a median income of \$59K and a median house value of \$292K (the latter likely driven up by the fact that many of these districts are urban where housing prices are higher). However, safe districts act a little like a barbell with 21 districts at a median income of under \$40,000. On the flip side, 21 safe districts have a median income above \$85,000. This compares to the Frontline districts where slightly over 60% of all districts have a median income within \$10,000 of the overall median.



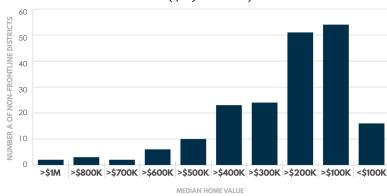
Non-Frontline: Median Household Income (\$59K AVG)



Source: 2017 American Community Survey.



Non-Frontline: Median Home Value (\$292K AVG)



Source: 2017 American Community Survey

These differences aren't necessarily massive, but the fact that they are pulling in different directions helps explain why the electorally-vulnerable Frontline members may have a slightly different perspective than the rest of the caucus on certain economic issues.

Conclusion

The Democratic majority will be held or lost in Frontline districts. These districts are higher income, less racially diverse, less dense, and incredibly electorally competitive. It should come as no surprise that 32 of the 44 Frontline members are active in the moderate New Democrat Coalition and focused on core issues important to their constituents like protecting healthcare coverage, fighting corruption, and

expanding economic opportunity. If Democrats focus on these core issues that can unite all 235 Democratic districts, they'll have a better chance to hold their majority in 2020.

TOPICS

ELECTIONS 63